



JULY 2018 DOWNTOWN CHICO PROPERTY BASED IMPROVEMENT DISTRICT (PBID)

Josh Pitts

Operations Manager



Cleaning Highlights

Accomplishments

Increased Statistics

Ambassadors made a clear effort to wipe down street furniture, clean tree wells and remove weeds.

Graffiti, stickers and handbills are being taken down as fast as they are being put up, typically within a day.

Field Observations

Plaza

It is important that a community effort continue to keep this area maintained. Ambassadors, city workers and the Sheriff's crew all play an integral role.

Graffiti in the plaza has increased and Ambassadors are working with Public Works to prosecute individuals responsible.

The Graduate

The district's biggest eye sore is scheduled for demolition this fall and will be turned into a high rise apartment complex.

Maintenance Request Count

Ambassadors submitted and performed 137 requests for maintenance.

Abandoned Bike/Lock: 1

Additional Detailed Cleaning: 10

City Maintenance: 12

Dead Animal: 3

Graffiti - Large: 71

Homeless -debris/clothing removal: 1

Landscaping / Trees: 6

Other: 3

Pressure Washing: 17

Signage: 3

Special Project - Clean: 2



Ambassadors in Training received a crash course on graffiti removal.

QUICK VIEW

Jul 01, 2018 -- Jul 31, 2018

154 Bags of Trash & Leaves

Billy Goat Hours

135 Garbage Cans Cleaned

361 Graffiti/Stickers Removed

38 Hazardous Waste Clean-up (human)

69 Hazardous Waste Clean-up (pet)

5 Leaf Blower Hours

7 Power Washing (hours)

Public Fixture / Furniture Painted

6 Sharps Clean Up

13 Shopping Carts

Special Project (hours)

213 Spill - Clean Up

Storm Drains Cleaned

295 Street Furniture Cleaned

172 Tree Wells Cleaned

441 Weed Removal



Sticker Removal: 6

Storm Drain Cleaning: 1

Tree Grate: 1

Manager Notes

Smart Kiosks

It is recommended that waste bins be installed near them. Public Works is also looking into a software change for optional receipts in order to reduce waste produced.

Cigarette Receptacles

It is recommended that waste bins be installed near them. Public Works will circle back to this issue at our next meeting.

Initiatives

Ongoing

Ambassadors will continue to maintain as clean of a district as possible.

Upcoming

Storm Drain cleaning is on the calendar for late September and throughout October.

New

Special Projects

Ambassadors may be painting light poles soon and completing other special projects within the district, such as replacing bark in tree wells and removing tree cages that pose a hazard to pedestrian safety.



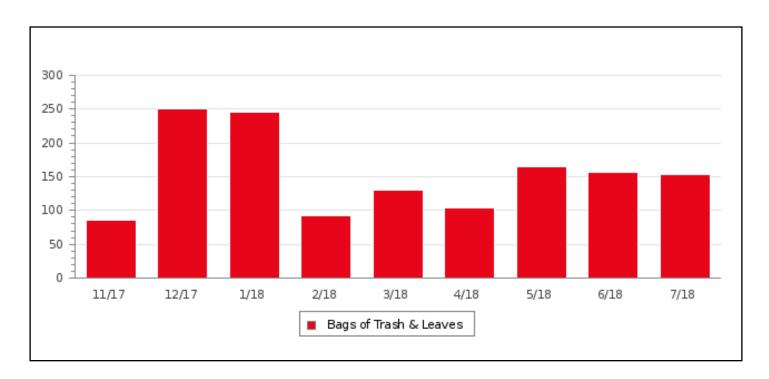
Cleaning Statistics

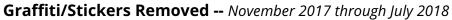
November 2017 through July 2018

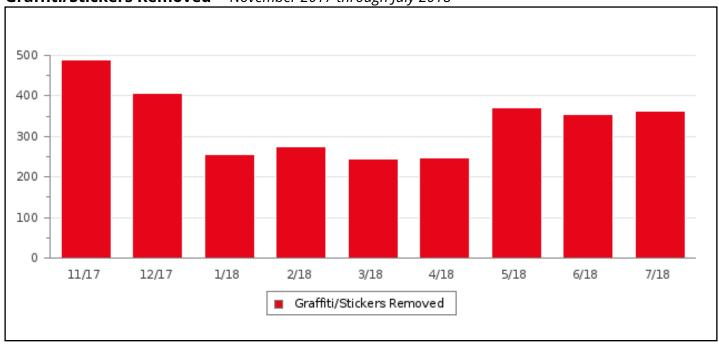
		JAN	FEB	MAR	APR	MAY	JUN	JUL	AUG	SEP	ОСТ	NOV	DEC	TOTAL
Bags of Trash & Leaves	'17											85	251	336
	'18	245	92	130	103	164	157	154						1045
Billy Goat Hours	'17											24	17.5	41.5
	'18	8.5	2.5	1	4		10	1						27
Garbage Cans Cleaned	'17											23	63	86
	'18	87	88	44	26	26	58	135						464
Graffiti/Stickers Removed	'17											489	405	89
	'18	255	275	235	255	353	372	361						210
Hazardous Waste Clean-up (human)	'17											3	27	30
	'18	30	27	53	8	25	26	38						20
Hazardous Waste Clean-up (pet)	'17											5	159	164
	'18	159	152	68	38	41	48	69						57
Leaf Blower Hours	'17												15	1!
	'18	13.75	13	14	3	3	6	5						57.7
Power Washing (hours)	'18	47	97	41	3	9	15	7						21
Public Fixture / Furniture Painted	'18		10			1								11
Sharps Clean Up	'17											1	8	9
	'18	6	506	13	16	19	4	6						57
Shopping Carts	'17											2	8	1
	'18	14	9	6	5	7	9	13						6
pecial Project (hours)	'17												22	2:
	'18	4	2	14	23	64.5	51							158.
pill - Clean Up	'17											24	111	13
	'18	192	116	135	80	168	218	213						112
torm Drains Cleaned	'17											3	17	2
	'18	64	2	8	13	14	7							10
treet Furniture Cleaned	'17											4	31	3
	'18	47	119	31	9	31	168	295						70
ree Wells Cleaned	'17											26	22	4
	'18	8	85	14	64	95	134	172						572
Weed Removal	'18	13	139	31	34	253	241	441						1152

Bags of Trash & Leaves -- *November 2017 through July 2018*











Safety Highlights

Accomplishments

Shoplifting

Ambassadors had several incidents in July for which they were able to successfully deter shoplifters thanks to their quick response and professional conduct.

Calls for Service from Rouse & Revolt, as well as other retailers such as Salvation Army, have become more frequent.

Ambassador Story

"I helped a lady who was not wearing any pants and got her out of the public view. It turns out she escaped from the hospital. I was able to calm her down and get her back to the hospital voluntarily. Later I heard she was in Fremont getting the mental healthcare that she needed." -Ambassador Dustin Wayne



Street Population Relations

The bond between street population and Ambassadors has improved significantly to the point where street population are assisting Ambassadors with cleanup and disputes among other population members.

However, new faces each week present a constant challenge when acclimating them to the rules and expectations of downtown.

Average Street Population Count: 39.5

The four week average for July increased by an average of 3.7 people.

Initiatives

Ongoing

Ambassadors will continue to encourage retailers to join the Chico Retail Watch group on Facebook in order to combat shoplifting through an active, community approach.

New

Ambassadors will be encouraged to make contact with new faces of the homeless and transient populations in order to educate them on the roles of Ambassadors.



Ambassador Robert deescalates a dispute among the street population.

QUICK VIEW

Jul 01, 2018 -- Jul 31, 2018

- 3 Assist Police/Fire Dept
- **137** Business Contact
 - 5 Drunk and Disorderly
- **211** Homeless Contacts
 - 8 Panhandling Aggressive
 - 6 Panhandling Passive
 - **94** Parking Garage Monitor
 - **4** Resident Contact
 - 11 Stand/Sit/Lie Violation Complied
 - 5 Stand/Sit/Lie Violation Non-Compliant

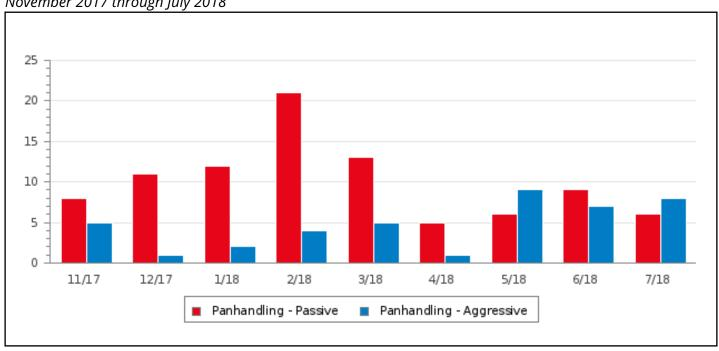


Safety Statistics

November 2017 through July 2018

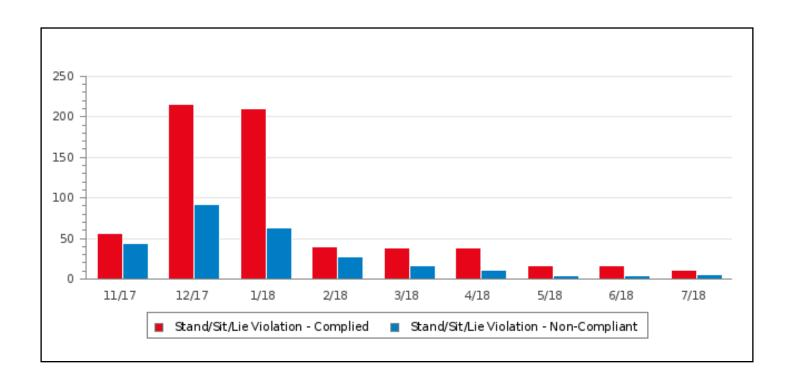
		JAN	FEB	MAR	APR	MAY	JUN	JUL	AUG	SEP	ост	NOV	DEC	TOTAL
Assist Police/Fire Dept	'17											3	2	5
	'18	1	2	1		5	3	3						15
Business Contact	'17											138	647	785
	'18	440	124	375	285	181	197	137						1739
Drunk and Disorderly	'17												3	3
	'18	1	14	55	7	7	6	5						95
Homeless Contacts	'17											264	833	1097
	'18	499	325	349	238	199	260	211						2081
Panhandling - Aggressive	'17											5	1	6
	'18	2	4	5	1	9	7	8						36
Panhandling - Passive	'17											8	11	19
	'18	12	21	13	5	6	9	6						72
Parking Garage Monitor	'17											69	281	350
	'18	215	194	164	95	112	107	94						981
Resident Contact	'18		7	7	7	4	2	4						31
Stand/Sit/Lie Violation - Complied	'17											51	220	271
	'18	210	40	39	38	17	17	11						372
Stand/Sit/Lie Violation - Non-	'17											44	92	136
Compliant	'18	63	27	16	11	4	4	5						130

November 2017 through July 2018



November 2017 through July 2018







Hospitality Highlights

Accomplishments

Hospitality Assistance

Increased from May and June.

Event Assistance

Ambassadors provided hospitality during Slice of Chico and safety patrols for sidewalk sales to deter shoplifting.

Ambassador Story

"I met a family from overseas whose son is to attend Chico State. I got the opportunity to tell them about our town, our team and direct them to a few of downtown's restaurants." -Ambassador Robert Rawlings

Field Observations

Manager Notes

Ambassadors are being approached more frequently by pedestrians for directions.

Ambassadors are making a consistent effort to acknowledge the public whenever possible.

Initiatives

Ongoing

Ambassadors will continue to make hospitality happen and strive for another record breaking month.



Ambassador Jason gives out watermelon scented stickers to children during Slice of Chico.

QUICK VIEW

Jul 01, 2018 -- Jul 31, 2018

472 Hospitality Assistance

33 Hospitality Escort

12 Motorist Assist

Umbrella Escorts

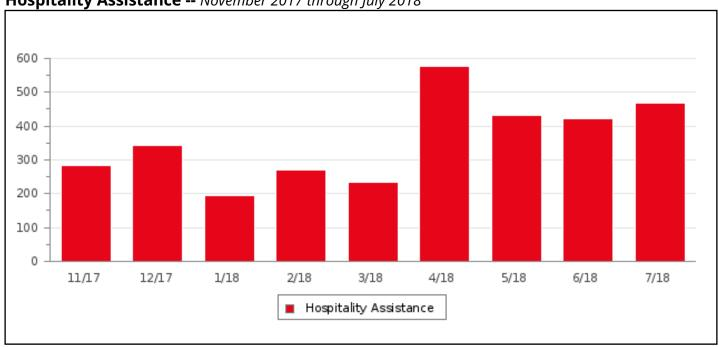


Hospitality Statistics

November 2017 through July 2018

		JAN	FEB	MAR	APR	MAY	JUN	JUL	AUG	SEP	ОСТ	NOV	DEC	TOTAL
Hospitality Assistance	'17											261	364	625
	'18	195	269	230	582	426	424	472						2598
Hospitality Escort	'17											8	24	32
	'18	14	8	10	28	108	34	33						235
Motorist Assist	'17											3	6	9
	'18	7	9	5	19	19	45	12						116
Umbrella Escorts	'17											10		10
	'18	59	8	40	9									116

Hospitality Assistance -- *November 2017 through July 2018*





Before & After Pictures

































